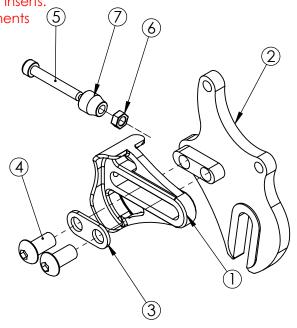
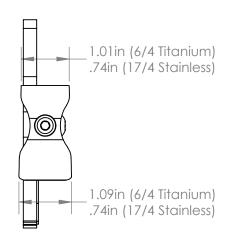
EXPLODED VIEW					
ITEM NO.	PART NO.	DESCRIPTION	MATERIAL		
1	DS0001	Flanged	6/4 Titanium		
2	DR4010 (Bare) B4010 (Black)	Post Mount, 140 Rotor	6061 Aluminum		
3	MS1013	Double Washer	Stainless Steel		
4	MS2012	M8 x 1.25 x 18 BHCS	Zinc Plated Steel		
5	MS2013	M5 x 0.8 SHCS	Steel		
6	MS2016	M5 Hex Nut	Steel		
7	MS5001	M5 Thumb Nut	Brass		
COMPATIBLE EDAME COMPONENTS					

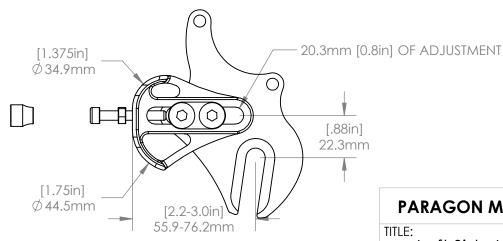
COMPATIBLE FRAME COMPONENTS

6/4 TITANIUM	17/4 STAINLESS	DESCRIPTION	
DS0001	D\$1001	Flanged	
DS0004	DS1004	Flat	
DS0004BD	DS1004BD	Flat, Belt Drive	

See website for additional inserts. inserts and frame components sold separately.







PROPRIETARY AND CONFIDENTIAL

THE INFORMATION CONTAINED IN THIS DRAWING IS PROVIDED FOR FRAMEBUILDERS AND IS THE PROPERTY OF PARAGON MACHINE WORKS. ANY REPRODUCTION IN PART OR AS A WHOLE WITHOUT THE WRITTEN PERMISSION OF PARAGON MACHINE WORKS IS PROHIBITED. X.XXX ± 0.005"

	NAME	DATE		
DRAWN BY:	CAN	8/2018		
CHECKED BY:	MCN	8/2018		
MATERIAL: 6061 ALUMINUM				

GENERAL TOLERANCES

X.X ± 0.020" X.XX ± 0.010"

PARAGON MACHINE WORKS

TITLE:

Left Side Insert, Sliding, Rohloff Hub

SIZE DWG. NO. DR4010

SCALE: 2:3

SHEET 1 OF 1

REV