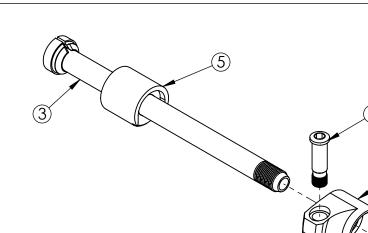
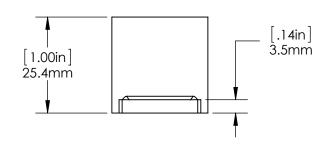
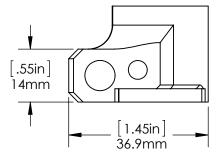
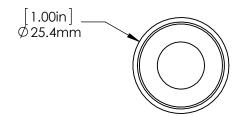
ITEM NO.	PART NUMBER	DESCRIPTION	QTY.
1	DR4090	SHIMANO DIRECT MOUNT SYNTACE HANGER	1
2	SY4014	SYNTACE X-12 DERAILLEUR HANGER SCREW	1
3	SY4001	SYNTACE X-12 SKEWER	1
	DT010	DT SWISS SYNTACE X-12 COMPATBIBLE SKEWER	I
4	SY4010	SYNTACE X-12 CONCENTRIC INSERT	
	SY4011	SYNTACE X-12 0.5MM ECCENTRIC INSERT	1
	SY4012	SYNTACE X-12 1.5MM ECCENTRIC INSERT	
5	DR2091L	1"x1" LEFT SYNTACE COMPATIBLE DROPOUT	1
6	DR2091R	1"x1" RIGHT SYNTACE COMPATIBLE DROPOUT	1









[1.00in] Ø 25.4mm

DRAWN BY:

CHECKED BY:

COMMENTS:

PARAGON MACHINE WORKS

TITLE:

DATE

05/01/15

05/01/15

NAME

SWS

MCN

1"X1" STEEL SYNTACE X-12 COMPATIBLE DROPOUTS

A DR20

A2

SCALE: 1:1

SHEET 1 OF 1

PROPRIETARY AND CONFIDENTIAL

THE INFORMATION CONTAINED IN THIS DRAWING IS PROVIDED FOR FRAMEBUILDERS AND IS THE PROPERTY OF PARAGON MACHINE WORKS. ANY REPRODUCTION IN PART OR AS A WHOLE WITHOUT THE WRITTEN PERMISSION OF PARAGON MACHINE WORKS IS PROHIBITED.